Centurion Breathalysers

Quantum and Zero Tolerance



Rapid, high volume mouthpiece or passive testing



Easy modular exchange calibration



Low cost maintenance and operation



Compatible with AlcoCONNECT™ Live



AS3547:2019 Certified (Quantum only)



Multiple connectivity and output functions









Product Comparison

Centurion Quantum is a wall mounted breath tester providing BrAC results certified to Australian Standards AS3547:2019. Centurion Zero Tolerance uses the same device framework but with a different sample system to provide a passive test result.

COMPARISON	Quantum	Zero Tolerance
Users	Industry with BrAC requirements	Industry with zero tolerance
Australian Standards Certified AS3547:2019	✓	×
Australian Standards Certified AS3547:1997	✓	✓
Made in Australia to ISO:9001 Standards	✓	✓
Premium Grade Platinum, electrochemical fuel cell	✓	✓
Module Exchange Calibration	✓	✓
Calibration Period	12 months	6 months
Printing options	✓	✓
Results download	✓	✓
Compatible with AlcoCONNECT Data Management	~	~
Test Type – Active Mode (using mouthpiece)	Use straw	×
Passive Test	N/A	✓
Test Type	BrAC	Passive
Power Source	240V power supply	240V power supply
Data log capacity	10,000+ tests	10,000+ tests
Analysis Time for Zero Result	1 second	1 second
Analysis Time for 0.050 Result	5 seconds	5 seconds

Why choose Centurion?



MAXIMUM AVAILABILITY WITH MODULAR CALIBRATION

Centurion is the only wall mounted breath tester on the market today with Alcolizer's patented modular calibration system. The system enables calibration to be conducted on site in 60 seconds – increasing the units' availability for testing and minimising downtime.



FAST AND FLEXIBLE OPERATION TO SUIT YOUR ALCOHOL TESTING NEEDS

The compact, robust Centurion uses mouthpieces or passive testing to process workers quickly, providing the opportunity to test 100% of the workforce before they enter your site. Operating 24 hours a day in conditions from -10°C to +55°C*, processing up to 360 workers an hour, Centurion provides instant response time on zero BrAC readings.



EXCELLENT CONNECTIVITY AND OUTPUT FUNCTIONS

Configurable from simple self-test stations through to fully integrated staff management systems. Centurion can send email when exception tests occur; action gate access; direct employees should they fail a test; integrate with site management systems and deliver relevant data, live to management.




SERVICE AND SUPPORT

Centurion is Australian designed, manufactured and fully supported worldwide. Our AlcoCARE™ program and factory trained technicians support your equipment in the fastest, most cost effective manner for you.

^{*}Applies to Centurion Quantum

Proudly designed, developed and made in Australia. Alcolizer Technology is an ISO 9001:2015 Certified company.

How the Centurion Quantum Breathalyser works



STEP 01

It is recommended the subject **not consume food, drink or smoke 15 minutes prior to taking a test.**

The instrument is ready to receive a breath sample at any time – follow the screen prompts to begin.



STEP 02

Take a straw from the straw holder.

Place the straw into the black circular Sample Port located below the screen.



STEP 03

Take a deep breath and blow steadily into the straw. Follow the screen prompts until the screen displays '**Stop blowing**'.


You will hear clicks and a long beep – the test is then complete.



STEP 04

Green numbers indicates that alcohol is not present. Orange numbers indicate that alcohol is present but currently under locally accepted BrAC levels. Red numbers indicate that alcohol is present and currently over locally accepted BrAC levels.

How the Centurion Zero Tolerance Breathalyser works



STEP 01

It is recommended the subject **not consume food, drink or smoke 15 minutes prior to taking a test.**

The instrument is ready to receive a breath sample at any time – follow the screen prompts to begin.



STEP 02

Stand directly in front of the instrument so that the your mouth is 50mm away from the red sample port. Do not place your mouth on the port.



STEP

Take a deep breath and blow steadily into the straw. Follow the screen prompts until the screen displays '**Stop blowing**'.

You will hear clicks and a long beep – the test is then complete.



STEP 04


'Alcohol Not Detected' displayed in green displayed indicates that alcohol is not present.

'Alcohol Detected' displayed in red indicates that alcohol is present.

Centurion On-site Sample Module Exchange Calibration



Every 12 or 6 months, Alcolizer will send a calibrated replacement Sample Module.



Turn the unit off. Open the back of the unit and locate the Sample Module.



Unscrew the bolt. Angle to lift off the bolt pin. Lower slightly then pull the Module out.



Push the replacement Module up, then in. Tighten the bolt. Do not over tighten.



Return the expired module back in the supplied post bag.

Accessories Available



740260 Alert Upgrade Kit Light & Buzzer



713010 Centurion Camera Upgrade



740385 Modem Router, Wireless 4G LTE



741335 Keypad



741300 Barcode Scanner Upgrade



741270 Multi Format USB Reader Upgrade



711110 Wiegand Upgrade Kit



720211 Epson TM-T82III



0.000

AlcoCONNECT

data management

Live Drug & Alcohol Test Data. AlcoCONNECT™ combines Alcolizer's innovative testing technology with state-of-the-art business solutions.

- ✓ Simple dashboards with real-time data analysis
- ✓ Drill-down to a single test result with photo evidence*
- ✓ Monitor compliance in daily testing programs
- ✓ Secure cloud infrastructure
- ✓ Target your activity to maximise return on investment
- ✓ Real-time analysed alcohol and drug test data from across your business.
- * When camera option is available and activated. Camera is not applicable to handheld devices/ OnSite Testing app.



Contact us for all your training and education requirements

1300 789 908 sales@alcolizer.com www.alcolizer.com

V 702.05.280422



